

# Axe Throwing Game

AO0015

ľ/r

## Additional Operating Instructions

Version 1 – November 2023

AQM028



This product can be tested under the PIPA scheme

Download all manuals here >>>



### These are additional instructions to the Constant Flow Land Inflatable Operation Manual.




The Axe Throwing Game may come in different sizes, colours and shapes. These additional operating instructions cover any device made by Airquee similar to the pictures above. If you are in any doubt about anything mentioned in this manual or its suitability for your product or circumstances, please contact us using any of the methods given on our website, <u>www.airquee.com/contact</u>.

For all guidance relating to the safe use and operation of an inflatable including safe positioning, anchoring, inflation/deflation, and regular checks please refer to our Constant Flow Land Inflatable Operation Manual. A copy of this can be downloaded by scanning the QR code on the filler pipe of your product or by visiting <u>www.airquee.com/manuals</u>.



As owner/operator it is your responsibility to write and carry out your own risk assessment before attempting to use this product. This manual, together with the Constant Flow Land Inflatable Operation Manual must be read before attempting to setup/use the product.

#### **Additional Equipment**



• The above equipment quantities will depend on the size and type of game supplied.



This inflatable can be set up and packed away by 1 person who have had proper manual handling training and use the correct equipment to move the inflatable. You should conduct your own manual handling risk assessment to determine a safe set up procedure and number of people required based on your circumstances.

This inflatable uses a 1.5hp fan and should operate at a minimum pressure of 1Kpa.

For information regarding dimensions, weight, zips, filler pipes etc please refer the test certificate emailed to you.

#### **INTENDED USE OF THE PRODUCT**

The inflatable axe throwing game is designed to offer a safe and entertaining experience for participants to test their skills in a traditional lumberjack activity. The game allows players to throw axes at designated targets within an inflatable enclosure, combining precision and fun. Its purpose is to provide a unique and engaging activity suitable for individuals or group events, promoting hand-eye coordination and competition. They encourage friendly rivalry and skill development while maintaining a secure and enjoyable environment.

#### **OPERATING GUIDELINES/RULES OF PLAY**

- Users should NOT be allowed to climb on the inflatable.
- If used outdoors then it must be used in accordance with maximum wind speed of 24mph Beauford Scale 5. More information is available in section 10 of the Constant Flow Land Manual.
- Only one player should be able to play the game. 1 players total for this inflatable.
- Players of any age or ability can use this game provided they can safely handle the accessories and reach the targets.
- Younger children or less able people may require assistance.
- The operator should determine the distance to stand from the targets. This will vary according to age/size/ability of the user.

For more information regarding operating guidelines and general rules of play please see the Constant Flow Land Inflatable Operation Manual.

#### **SETUP / PACK AWAY**

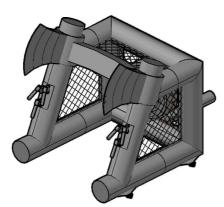
For setup and packing away of this inflatable please follow the standard guidelines in the Constant Flow Land Manual and adhere to all instructions relating to manual handling, positioning, anchoring etc.

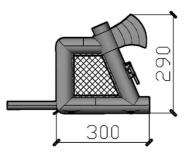
Inspect all accessories to ensure they have not become, broken, sharp, or damaged in any way that may be unsafe to use. Accessories will wear over time, and it is recommended to keep a spare set ready to be used in case damage is identified.

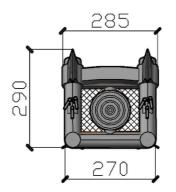
In addition to the checks that you must perform, all inflatables require an annual inspection. Please refer to local legislation for the specific requirements of the country or region that you are operating in.

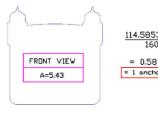
#### **TECHNICAL DETAILS**

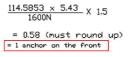
- All fabrics flame retardant.
- Min tear strength warp 400N, weft 350N (test method Annex E EN14960)
- Min tensile strength warp 2250N weft 1850N (EN ISO 1421:1998)
- Min adhesion 100N (EN 2411:2000) Threads Min 88N tensile strength
- Thread is non-rotting yarn and at least 88 N tensile strength. Stitching is lock-stitch. The length of individual stitches is a minimum of 3 mm and a maximum of 8 mm.
- Each anchor point can withstand a minimum of 1600N

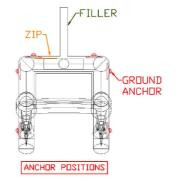


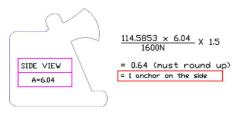


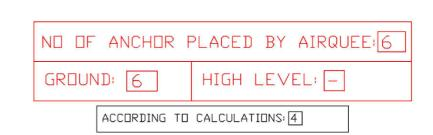












The Airquee Operation Manual (the "Manual") is proprietary to Airquee Ltd, SC Airquee SRL, Airquee Northern Ireland Limited and Airquee Ireland Limited collectively known as ("Airquee") and no ownership rights are hereby transferred. No part of the Manual shall be used, reproduced, translated, converted, adapted, stored in a retrieval system, communicated, or transmitted by any means, for any commercial purpose, including without limitation, sale, resale, licence, rental, or lease, without the prior express written consent of Airquee.

Airquee does not make any representations, warranties, or guarantees, express or implied, as to the accuracy or completeness of the Manual. Users must be aware that updates and amendments will be made from time to time to the Manual. It is the user's responsibility to determine whether there have been any such updates or amendments. Neither Airquee nor any of its directors, officers, employees, or agents shall be liable in contract, tort or in any other manner whatsoever to any person for any loss, damage, injury, liability, cost or expense of any nature, including without limitation incidental, special, direct or consequential damages arising out of or in connection with the use of the Manual. All logos, images and content not owned by Airquee are copyright to their respective owners and have been reproduced by permission.

Your product model, and its additional equipment (number and type) may differ from the one presented in this manual. All the pictures and drawings contained in this manual are for illustration purposes only. Any misuse or failure to adhere to the instructions and recommendations contained in this manual will render void the warranty.

Due to constant innovation, product enhancement and changes to international standards any printed or downloaded manual may become out of date. The most recent manuals can be freely downloaded at <u>www.airquee.com/manuals</u>.

For any further information or guidance please refer to <u>www.airquee.com/contact</u> for the best way to contact us in your country or region.